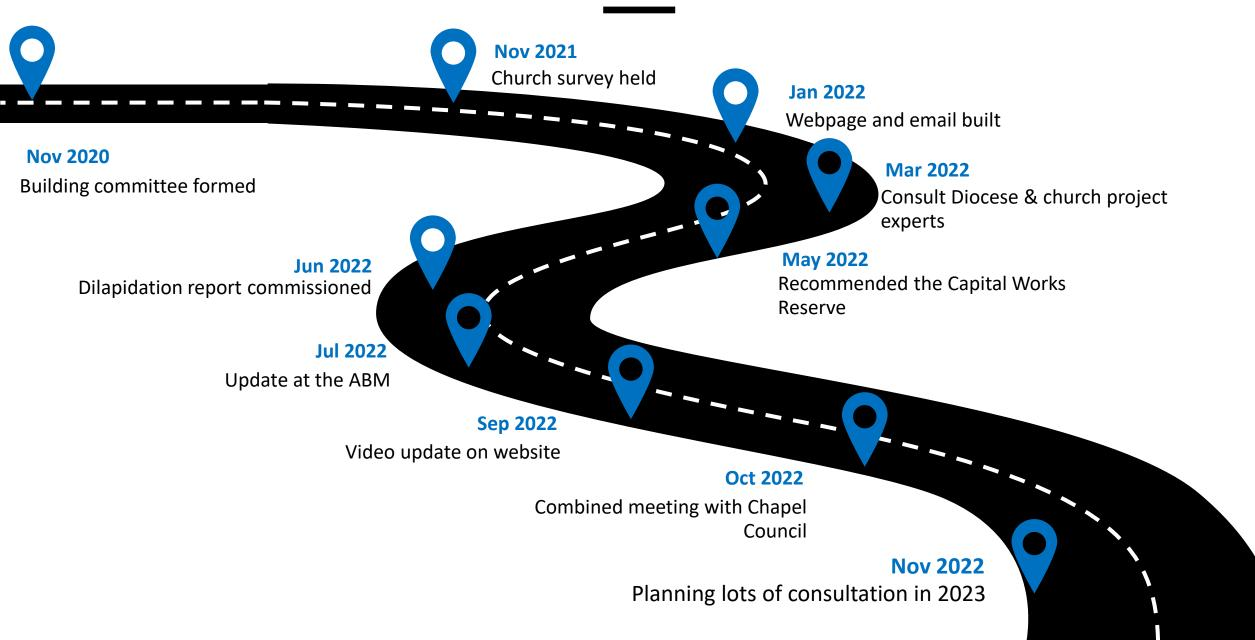
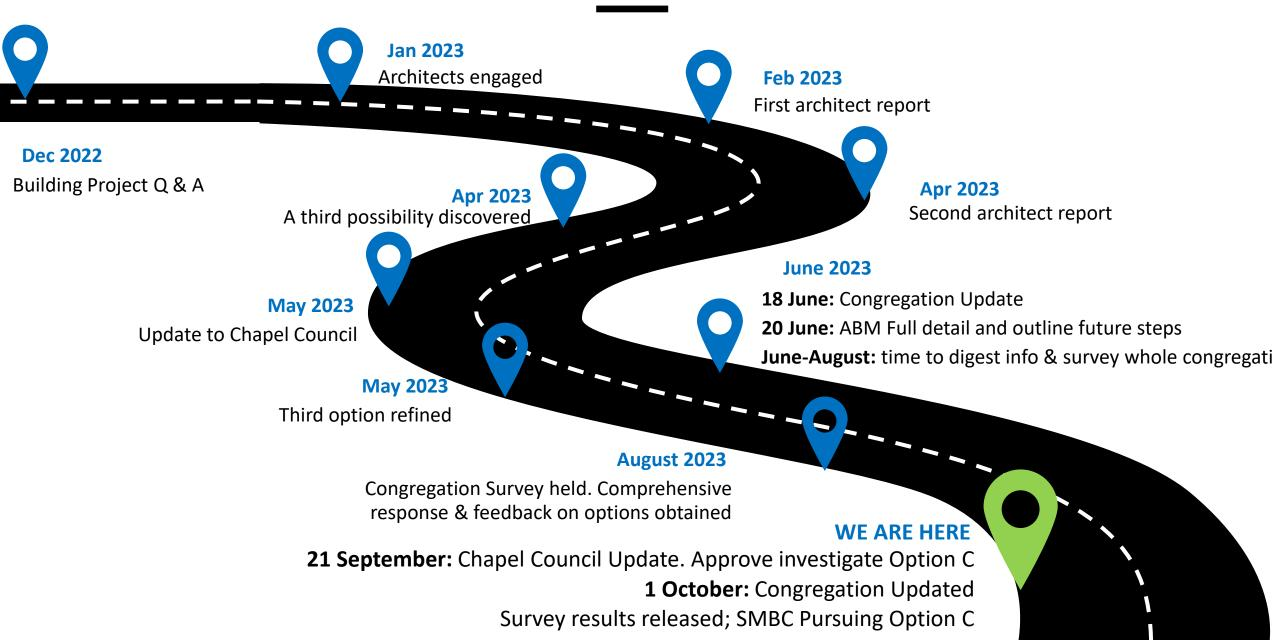
Building Project Update

1st October 2023

Building Renewal – The Journey so far...



Building Renewal – The Journey so far...



About the

Survey

Building options survey



Building options survey Survey visits 58.6% 94 227 133 0 Total Total Total Displayed only Overall visits completed unfinished completion rate Visit History (06/30/2023 - 08/25/2023) 03.07 10.07 17.07 24.07 31.07 07.08 14.08 21.08 Visits (227) Completed (133) Total Hits Average Time of Completion Visit Sources

Pre-Glitch Data

5 Please tell us how you feel about pursuing Option A

Multiple choice , answers 124 x, unanswered 0 x

Answer Choices	Responses	Ratio
Positive	1	0.8%
Neutral	11	8.9%
 Negative 	112	90.3%
1 (0.8%) 111 (8:5%)		
- 112	(90.3%)	
0 % 5 % 10 % 15 % 20 % 25 % 30 % 35 % 40 %	45 % 50 % 55 % 60 % 65 % 70 % 75 % 80 %	6 85% 90% 95% 1.

6 Please tell us how you feel about pursuing Option B

Single choice , answers 124 x, unanswered 0 x

Answer Choices	Responses	Ratio
• Positive	17	13.7%
Neutral	46	37.1%
Negative	61	49.2%
17 (13.7%) 46 (37.1%)		
61 (49.2%)		
0% 5% 10% 15% 20% 25% 30% 35% 40%	45 % 50 % 55 % 60 % 65 % 70 % 75 % 80 %	6 85% 90% 95% 1

7 Please tell us how you feel about pursuing Option C

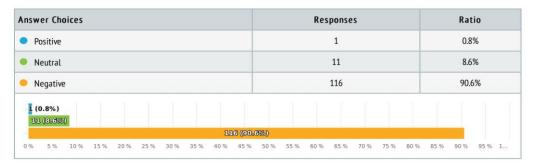
Single choice , answers 124 x, unanswered 0 x

nswer Choices	Responses	Ratio
Positive	107	86.3%
Neutral	12	9.7%
Negative	5	4.0%
107 (86.5	3%))	
12 (9.7%) 5 (4.0%) 0% 5% 10% 15% 20% 25% 30% 35% 40% 45	% 50 % 55 % 60 % 65 % 70 % 75 % 80 %	6 85 % 90 % 95 % 1

Post-Glitch Data

5 Please tell us how you feel about pursuing Option A

Multiple choice , answers 128 x, unanswered 0 x



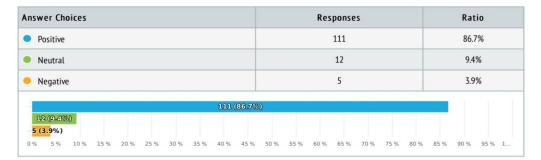
6 Please tell us how you feel about pursuing Option B

Single choice , answers 128 x, unanswered 0 x

Answer Choices	Responses	Ratio
Positive	17	13.3%
Neutral	47	36.7%
Negative	64	50.0%
- 17 (13,3%) 47 (36,7%)		
64 (50%)		
0 % 5 % 10 % 15 % 20 % 25 % 30 % 35 % 40 % 45	% 50 % 55 % 60 % 65 % 70 % 75 % 80 %	85 % 90 % 95 % 1

7 Please tell us how you feel about pursuing Option C

Single choice , answers 128 x, unanswered 0 x



Please tell us how you feel about pursuing Option A

Answer Choices	Responses	Ratio
Positive	1	0.8 %
Neutral	11	8.6 %
Negative	116	90.6 %

Please tell us how you feel about pursuing Option B

Answer Choices	Responses	Ratio
Positive	17	13.3 %
Neutral	47	36.7 %
Negative	64	50.0 %

Please tell us how you feel about pursuing Option C

Answer Choices	Responses	Ratio
Positive	111	86.7 %
Neutral	12	9.4 %
Negative	5	3.9 %

Which Option (A, B, or C) would you recommend to St Mark's Chapel Council to pursue further?

Answer	Importance: 3 = Most, 1 = Least	Raw Preferential Data with software glitch
Option A – Refurbishment	1	<1.4>
Option B – Traditional New Build	2	<2>
Option C – Pavilion	3	<2.6>

Overview of Next Steps...

- Investigate Pavilion options and issues
- Engage Architect
 - Site Plan
 - Pavilion Fit Out Plan
 - Chapel Minor Refurbishments Plan
- Structural Engineer Site Report
- Liaise with UNE
- Council DA Application Process
- Discussions with Diocese
 - Finance and Insurance
- Report to Chapel Council and Congregation
- Fundraising and Budget Planning
- Project Approval Process

Please Pray For: The Project 8

The Committee